

Data Sheet G 1962 M





G 1962 M

IF Filter for Intercarrier Applications

38,90 MHz

Plastic package SIP5K

Data Sheet

Standard

■ B/G

Features

- TV IF filter with Nyquist slope and sound shelf
- Reduced group delay predistortion as compared with standard B/G, half
- Suitable for CENELEC EN 55020

17,3 3,9 2.54 4x [2,54] 0,64 0,34

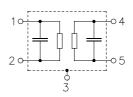
Terminals

■ Tinned CuFe alloy

Dimensions in mm, approx. weight 1,0 g

Pin configuration

- 1 Input
- 2 Input ground
- 3 Chip carrier ground
- 4 Output
- 5 Output



Туре	Ordering code	Marking and package according to	Packing according to		
G 1962 M	B39389-G1962-M100	C61157-A1-A15	F61074-V8067-Z000		

Maximum ratings

Operable temperature range	T_{A}	-25/+65	°C	
Storage temperature range	$T_{ m stg}$	-40/+85	°C	
DC voltage	V_{DC}	5	V	between any terminals
AC voltage	$V_{\sf pp}$	10	V	between any terminals



G 1962 M

IF Filter for Intercarrier Applications

38,90 MHz

Data Sheet

Characteristics

 $T_{A} = 25 \,^{\circ}\text{C}$ $Z_{S} = 50 \,\Omega$ $Z_{L} = 2 \,\text{k}\Omega \parallel 3 \,\text{pF}$ Reference temperature: Terminating source impedance: Terminating load impedance:

				min.	typ.	max.	
Insertion attenuation			α				
Reference level for the	37,40	MHz		13,6	15,1	16,6	dB
following data							
Relative attenuation			$lpha_{rel}$				
Picture carrier	38,90	MHz	s lei	4,9	5,9	6,9	dB
Color carrier	34,47			1,3	2,3	3,3	dB
Sound carrier	33,40			18,9	19,9	20,9	dB
Adjacent picture carrier UHF	30,90			46,0	52,0	_	dB
VHF	31,90			48,0	54,0	_	dB
****	31,40			46,0	52,0	_	dB
	32,40			48,0	56,0	_	dB
	40,15			42,0	49,0		dB
Adjacent sound carrier VHF	40,40			46,0	58,0	_	dB
UHF	41,40			42,0	52,0		dB
	. 31,40			42,0	47,0		dB
,	. 45,00			38,0	43,0		dB
	. 40,00	1711 12		00,0	40,0		ub
Reflected wave signal suppressi	ion						
1,3 μs 6,0 μs after main pulse				44,0	54,0	_	dB
(test pulse 250 ns,							
carrier frequency 37,40 MHz)							
Feedthrough signal suppression	1						
1,3 μs 1,2 μs before main pulse				50,0	56,0	_	dB
(test pulse 250 ns,				, .			
carrier frequency 37,40 MHz)							
Group delay predistortion			Δτ				
(reference frequency 38,90 MHz)			Δι				
(Telefelice frequency 50,30 MHz)	36,90	MUZ			-70		ns
	34,47				30	_	
	34,47	IVIITIZ			30		ns
Impedance at 37,40 MHz							
Input: $Z_{IN} = R_{IN} \parallel C_{IN}$				_	2,2 13,3	_	kΩ pF
Otmt. 7	2 II C.	OUT		<u></u>	1,4 4,7	l	kΩ pF
Output: $Z_{OUT} = R$	001110	JU I			.,.,,	_	K22 Pi



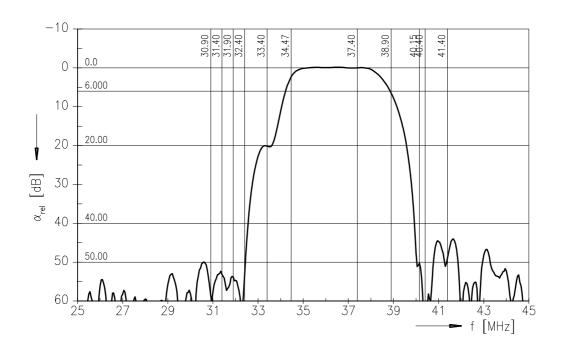
G 1962 M

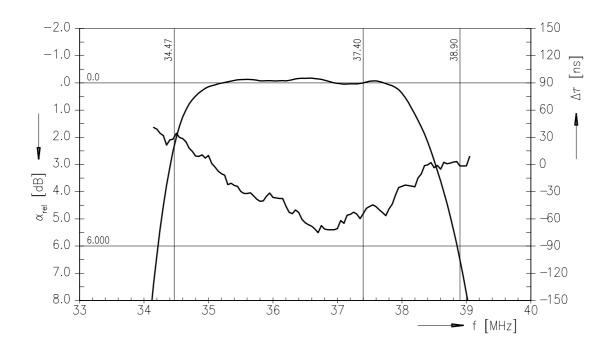
IF Filter for Intercarrier Applications

38,90 MHz

Data Sheet

Frequency response







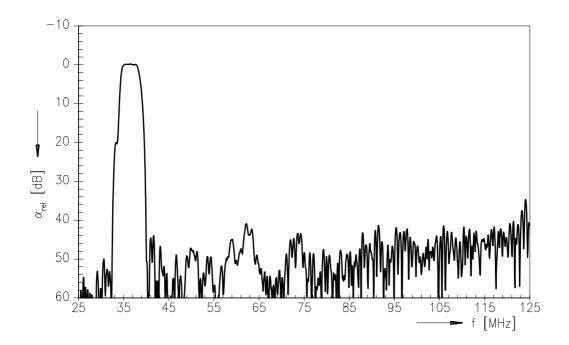
G 1962 M

IF Filter for Intercarrier Applications

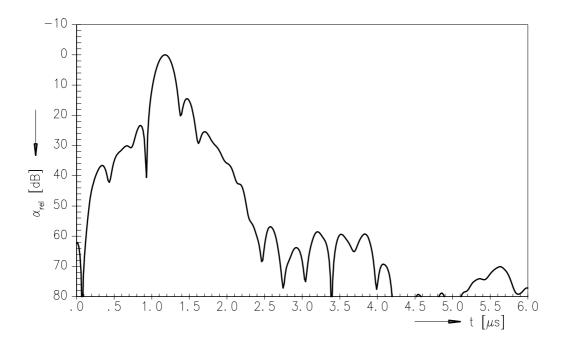
38,90 MHz

Data Sheet

Frequency response



Time domain response





G 1962 M

IF Filter for Intercarrier Applications

38,90 MHz

Data Sheet

Published by EPCOS AG Surface Acoustic Wave Components Division, SAW CE MM PD P.O. Box 80 17 09, D-81617 München

© EPCOS AG 2001. All Rights Reserved.

As far as patents or other rights of third parties are concerned, liability is only assumed for components per se, not for applications, processes and circuits implemented within components or assemblies.

The information describes the type of component and shall not be considered as assured characteristics.

Terms of delivery and rights to change design reserved.

For questions on technology, prices and delivery please contact the sales offices of EPCOS AG or the international representatives.

Due to technical requirements components may contain dangerous substances. For information on the type in question please also contact one of our sales offices.